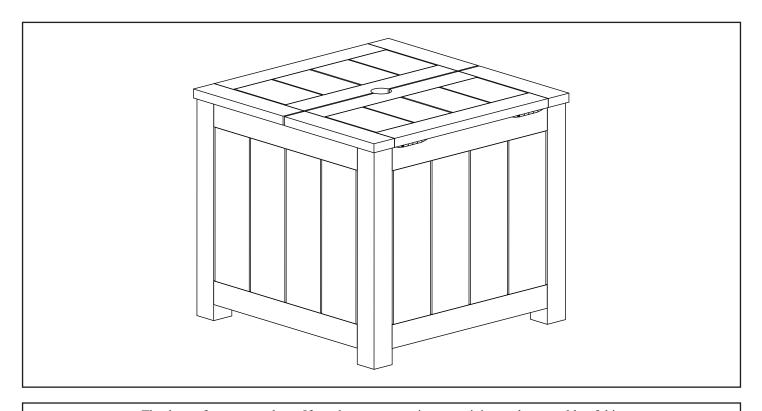
WORLD MARKET®

Assembly Instruction

Umbrella Side Table SKU 619700



Thank you for your purchase. If you have any questions pertaining to the assembly of this furniture piece, please contact the nearest World Market store. If you are not near a store, please call our customer service call center free at 877-967-5362 for assistance.

ALL PRODUCTS SOLD AT WORLD MARKET ARE NOT FOR COMMERCIAL USE AND ARE INTENDED FOR RESIDENTIAL USE ONLY.

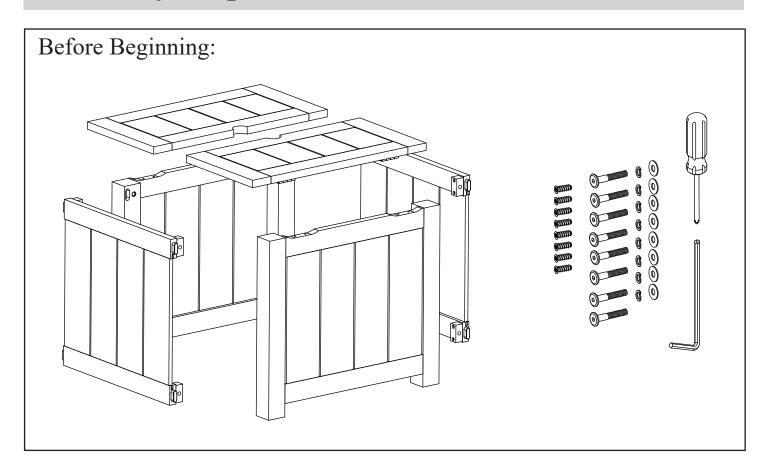
2023.08.10 PAGE 1

Component List						
LABEL	PICTURE	DESCRIPTION	QTY.			
A		Top Frame	2			
В	TOP	Side Frame	2			
С		Front/Back Frame	2			

<u>Hardware List</u>					
LABEL	PICTURE	DESCRIPTION	QTY.		
H-1		Allen Bolt M6 x 35 mm	8		
H-2		Spring Washer 1 x 7/10 mm	8		
H-3		Flat Washer 1 x 6.5/14 mm	8		
H-4		Galvanized Screw 6.2 x 13mm	8		

<u>Tool List</u>						
LABEL	PICTURE	DESCRIPTION	QTY.			
T-1	©=====================================	Allen Key 4 x 110 x 30 mm	1			
T-2		Phillips Screwdriver (Not included)	1			

Assembly Preparation





Unpack all hardware bags and components to ensure you have all parts. Take note of bolt hardware size differences and components that may have directional labels (Example: TOP or FRONT).



Read the assembly instructions, cover-to-cover. Save any **Care and Maintenance** instructions pages for after the assembly has been completed.



It is always recommended to have 2 adults on hand for assembly.



Do not assemble on hard, abrasive flooring or carpeted surfaces that can damage or get caught in the components during assembly.



Assemble on a clean non-marring surface (such as the product's packing foam).



Do not discard any packaging until the product has been fully assembled.



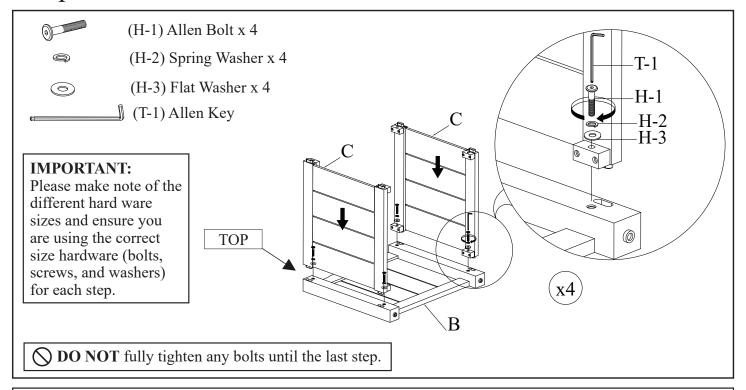
In case of missing parts, please contact your nearest World Market store or call our customer service call center at call 1-877-967-5362.



WARNING: Small parts are a choking hazard. Adult supervision is required before, during, and after assembly.

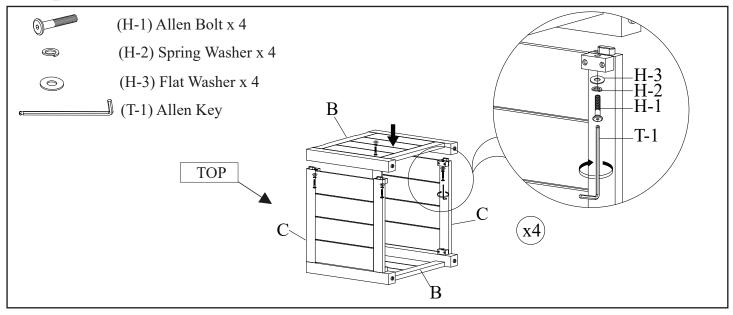
Assembly Steps

Step 1



- Using a second person to assist you, place Side Frame (B) on its side on a padded, non-marring surface.
- Attach Front/Back Frame (C) to side frame (B) using four Allen Bolts (H-1), Spring Washers (H-2), Flat Washers (H-3), stacking the hardware in the order as shown.
- Engage all of the bolts by hand, then tighten them using the Allen Key (T-1). DO NOT over-tighten the bolts.

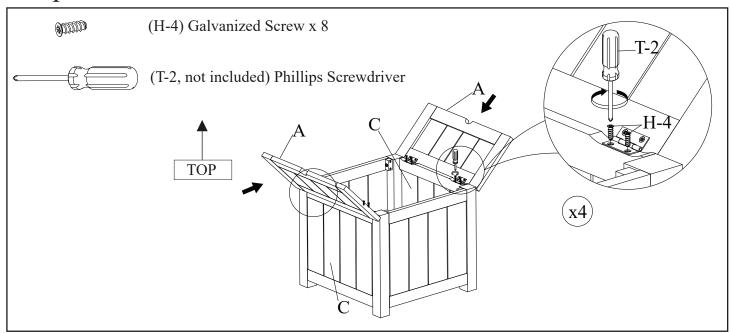
Step 2



- Align the next Side Frame (B) with the remaining Front/Back Frame (C) using four Allen Bolts (H-1), Spring Washers (H-2) and Flat Washers (H-3), stacking the hardware in the order as shown.
- Engage all of the bolts by hand, then tighten them using the Allen Key (T-1). DO NOT over-tighten the bolts.

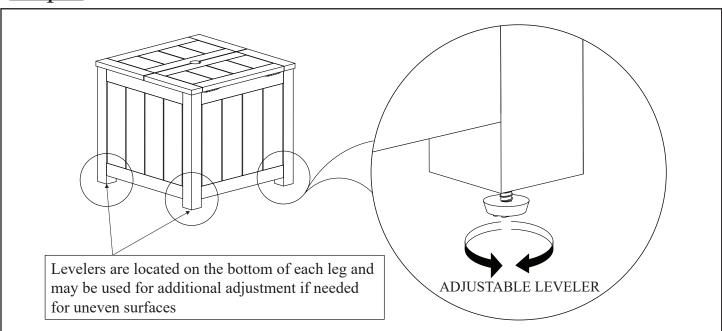
Assembly Steps

Step 3



- Using a second person to assist you, carefully turn the partial assembly from Step 2 upright as shown.
- Attach Top Frame (A) to Front/Back Frame (C) using eight Screws (H-4).
- Engage the screws but do not tighten them using Phillips Screwdriver (T-2, not included).

Step 4

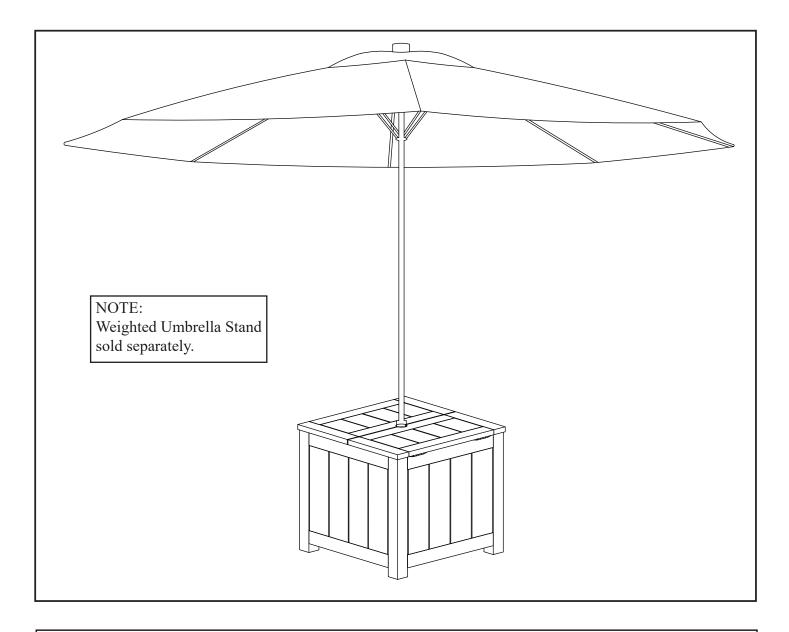


- After completing step 3, tighten all Allen Bolts and Screws. Carefully close both Top Frame (A) doors (installed in Step 3).
- Assembly is now complete and the product is ready for use. Adjustable levelers are located on the bottom of each leg and may be adjusted by turning outwards, counter-clockwise to help account for uneven surfaces.

NOTE: Hardware may loosen over time.

Periodically check that all connections remain tight and adjust as needed.

Assembly Steps



- The weighted umbrella stand should be placed in the desired location first, then the umbrella side table assembly should be carefully lowered over the top of the umbrella stand. The user should center the umbrella stand inside of the table, place the umbrella/pole into position and then check the umbrella side table doors for proper pass-through clearance on the cutouts in the top frame doors.
- CAUTION: When closing the Top Frame doors down, make sure the umbrella pole is properly aligned and make sure hands are clear of any edges.

Outdoor Warnings



All products sold at World Market are not for commercial use and are intended for residential use only.





IMPORTANT: ALWAYS store furniture or use appropriate furniture covers during cold or inclement weather or during periods of non-use.

Outdoor Care & Maintenance





DO NOT put hot items directly on furniture surface.





DO NOT clean furniture with harsh cleansers or polish.





DO NOT place furniture near outdoor exhaust vents.





DO NOT write on furniture without a padded barrier to protect the surface.

For Outdoor Products with Upholstery





Dust and pick up spills using a clean, non-colored, lint-free dry cloth.





Treat any spills or stains immediately. **DO NOT** let it soak into the fabric.





Solid and liquid stains can be spot cleaned using a clean white cotton cloth. We also recommend our Outdoor Cushion Cleaner (sold separately). Scan the QR code to the right of this message.









Dab the stain with light, even pressure. **DO NOT** rub the stain when spot cleaning.

For Outdoor Products with Wood

CAUTION: As with any wood, the color may fade when left in direct sunlight or inclement weather. Minor cracking may occur with age. These are naturally occurring features of wood and do not affect product performance.





We recommend using our Outdoor Wood Furniture Finish (sold separately) to help preserve and protect the wood and finish. Scan the QR code above for more information.

WORLD MARKET.

LIMITED ONE-YEAR WARRANTY - Outdoor Furniture

For your customer satisfaction, this product carries a LIMITED ONE-YEAR WARRANTY from the date of delivery. This limited warranty only applies to World Market brand furniture, and not to other furniture brands sold on World Market's website.

Where applicable, the limited warranty provides coverage for:

- 1. Manufacturing, Material and Workmanship Defects: Includes defects related to core frame/structure substrates (wood, metal and stone/tile); complete breakage of hardwood; cracking, splitting or lifting of wood veneer or laminated top surfaces caused by process failure; broken welds or improperly coated metal frame components (powder coating or painted); outdoor fabric, nautical rope and woven Textilene* defects including tears, misprints, fraying, crease marks, skip stitches or open seams; synthetic resin wicker breakage or unraveling; and other component failures that are a direct result of manufacturing or workmanship defects.
- Cushions: Loss of resiliency from a material breakdown of foam or fiber filling, which should not be confused with softening or settling during normal use.
- 3. Outdoor Furniture Components (Hardware & Mechanisms): Includes defects to pre-installed components or hardware provided to the customer for assembly such as metal bases, swivel plate mechanisms; for umbrellas, canopy crank mechanism, spring loaded pole pins (for adjusting height); and other components such as bent or stripped threaded leg posts and adjustable levelers. Coverage also includes protection against rust and corrosion on hardware. For missing, damaged, corroded, or misplaced hardware components such as bolts or washers, please contact Customer Service at: 877-967-5362.

This LIMITED ONE-YEAR WARRANTY does NOT cover:

- 1. Damage due to mishandling during transportation from store or transportation without original protective packaging.
- 2. Abuse, negligence (product misuse), improper storage, stacking or wear and tear that may result in or from:
 - a. Wood & Veneer: Mishandling, prolonged exposure to moisture, peeling or discoloration caused by exposure to moisture or excessive sunlight, heat; splintered, dented or nicked panels, legs or component edges or paint/finish blemishes; or treatment with corrosive chemicals (dyes, inks, paints or harsh cleaning products). NOTE: As with any outdoor rated wood, the color may fade if left in direct sunlight of inclement weather. Minor cracking may occur with age. These are naturally occurring features of wood and do not affect product performance.
 - b. Fabric (Including Sunbrella* Fabrics), Rope, Textilene*, All-Weather Wicker: cuts, punctures, tears, burns, pet damage, or treatment with corrosive chemicals (dyes, inks, paints or harsh cleaning products), exposure to fire, high heat, water, or prolonged exposure to direct sunlight that may cause splitting, peeling, fraying or discoloration with time.
 - c. Foam (Cushions): Flattening, relaxing or settling/softening of foam components that comes with normal use.
 - d. **Hardware Components:** improper installation or misuse/substitution of hardware components not defined in the Assembly Instructions for the product (if applicable)
- 3. Damage due to prolonged environmental/inclement weather exposure such as direct sunlight, extreme heat, water or extreme humidity, strong winds, any bright light source (natural or artificial), chlorine or saltwater pools, or any environment that the product is not intended for. We HIGHLY recommend storing furniture, umbrellas and cushions with outdoor rated furniture covers and out of direct exposure during the winter or inclement weather events.
- 4. This warranty is applicable for outdoor furniture products purchased for residential use only.

For additional information on returns, please visit: https://www.worldmarket.com/category/customer-service/returns.do

All products sold at World Market are NOT FOR COMMERCIAL USE and are intended for residential use only. Products purchased for commercial use will VOID <u>all</u> warranty provisions as listed above.

Any claims under this LIMITED ONE-YEAR WARRANTY are valid and applicable only as to the original purchaser and must be accompanied by proof of purchase. Warranty claims should be submitted to a World Market store or through World Market Customer Service Call Center, Toll Free at 877-967-5362.

For valid warranty claims, World Market will repair or replace the product, or offer a full or partial credit, in the sole discretion of World Market. This LIMITED ONE-YEAR WARRANTY gives you specific legal rights and you may also have other rights which vary from state to state.

(OUTDOOR FURNITURE 1LW v1.4 071423)